


# OXLEY PARK, MILTON KEYNES

3 & 4 BEDROOM HOUSES AND 2 BEDROOM APARTMENTS





# BESPOKE NEW HOMES IN OXLEY PARK

ntroducing Woodberry, contemporary three and four-bedroom houses, and two-bedroom apartments nestled in the highly popular Oxley Park area.

These architecturally distinctive homes are next to the green spaces of Oxley Park and Shenley Wood as well as being close to local shops, restaurants and a good selection of schools.

This is the perfect setting for both young professionals and families. It is only a quick 7-minute drive from Woodberry to Milton Keynes Central, and links to Birmingham and London are also impressive with London Euston station just over 30-minutes away by train.





xpertly designed and meticulously finished, the homes at Woodberry exude style with quality materials and fittings which create a contemporary yet comfortable home setting. Every house features an attractively landscaped rear garden and all homes have allocated electric vehicle parking spaces.

Discover light-filled open plan living spaces with higher than normal 9ft high ceilings on the ground floor of the houses, professionally designed kitchens complete with integrated appliances – perfect spaces that work just as well for everyday life as they do for entertaining.

The master bedrooms are a peaceful space to relax and unwind with built in wardrobes and en-suites providing additional comfort and privacy.

The Woodberry homes are the hallmark of style with a fresh, neutral colour palette incorporated throughout allowing you to add your own personal touches and create your perfect home.



rom world-class sporting facilities and internationally acclaimed entertainment venues, to a diverse array of eateries and shopping opportunities, Milton Keynes offers a dazzling selection of places to visit and activities to experience.

The National Bowl hosts live music acts from the best in the business. A staple fixture in British pop, rock and rap history, "The Bowl" has featured landmark recorded concerts by the likes of Queen, Robbie Williams, Jay-Z and many more. If you want to watch sought after showbiz performers, then this famous venue is a must attend.

But Milton Keynes' dual heritage in culture and sports doesn't stop there.
The city is home to Red Bull's Formula One Championship team, and you can peek behind the curtain with a Factory Tour, where you'll witness F1 cars being tested, assembled and prepared for upcoming races. And of course, the revered Silverstone racetrack is just twenty minutes outside the city.




















Perhaps you wish to partake in sports as well watch them. With 27 golf courses and a wealth of wooded cycling and running paths around Milton Keynes there's more than enough variation for the ardent athlete to last the season. And that's before we mention the Snozone, Europe's biggest and best real snow indoor skiing venue.

If you'd like to experience the city in a lower gear, the Milton Keynes theatre exhibits plays from the very best of the West End and other respected UK touring productions, offering a rich programme of drama, comedy, musicals and more.

With a superb selection of 350 restaurants, countless boutiques and vast shopping centres, Milton Keynes boasts an endless choice of leisure.







ilton Keynes attracts many young families, thanks to the city's excellent standards of education, from nurseries to primary and secondary schools, to colleges.

The district offers a broad selection of schools rated as good or higher by Ofsted.



# PRIMARY & PRE-SCHOOL

Oxley Park Academy School

7 minute walk

Howe Park School 8 minutes by bike

**Long Meadow School** 15 minute walk

### SECONDARY

The Hazeley Academy

4 minutes by car

Shenley Brook End School

4 minutes by car

**Denbigh School** 6 minutes by car



### ADDITIONAL

Ashbourne Day Nurseries

7 minutes by car

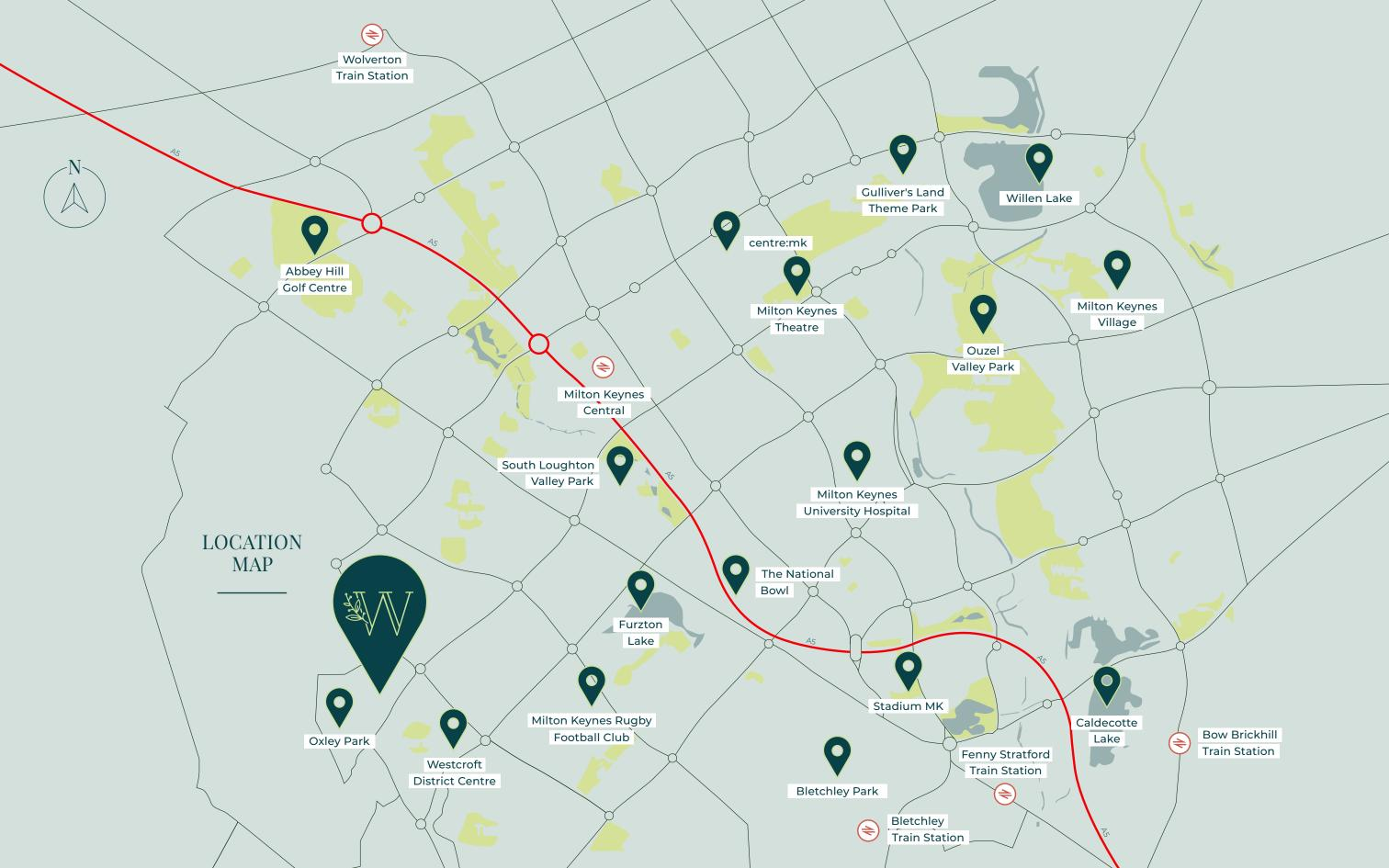
Westbury Arts Centre

13 minute walk

Oakhill Children's Play Area

19 minute walk

Fossey Close Play Park
20 minute walk



# CONNECTIVITY

Milton Keynes is one of Europe's premier cities for internal transport, and provides easy access to other prominent UK locations. Sitting equidistant to London and Birmingham, MK is also halfway between Oxford and Cambridge, in the middle of the "Brain-Belt Expressway."

Milton Keynes Central is a mere 9-minutes drive from Oxley Park, or a 16-minutes bike ride. Once at the station, central London is under an hour away. Wolverton station is only 10-minutes by car.

Oxley Park is served by three individual bus routes that offer quick access to the rest of Milton Keynes, while National Cycle Routes 6 and 51 make local rides and exploration beyond the district a breeze. Such outstanding connectivity is one of many conveniences offered by this innovative, modern city.









### BY FOOT

### BY CYCLE

#### **Tesco Express**

5 minutes

#### **Shenley Wood**

9 minutes

### **Westcroft Pavillion & Sports Ground**

13 minutes

#### **Westcroft District Centre**

17 minutes

#### **Nut and Squirrel Pub**

20 minutes



#### **Furzton Lake**

13 minutes

### **South Loughton Valley Park**

14 minutes

#### Milton Keynes Central Train Station

16 minutes

### **Bletchley Park**

24 minutes

### Centre:MK

24 minutes



# BY CAR

### **Morrisons Supermarket**

4 minutes

#### **National Bowl**

5 minute

### Sainsbury's

7 minute

### Milton Keynes Central

**Train Station** 

7 minutes

### **Abbey Hill Golf Centre**

8 minutes

#### Centre: MK

9 minutes

#### Snozone

9 minutes

### Oak Court intu Milton Keynes

9 minutes

#### Milton Keynes Theatre

9 minutes

# Milton Keynes University Hospital

9 minutes

### Woburn Golf Club

15 minutes

#### Northampton

35 minutes

#### **Luton Airport**

37 minutes

#### Oxford

50 minutes

#### Cambridge

1 hr 5 minutes

#### Birmingham

1hr 21 minutes

#### London

1hr 26 minutes

#### **London Stansted Airport**

1hr 26 minutes



# BY TRAIN FROM MILTON KEYNES CENTRAL

### **Northampton Station**

16 minute

### **London Euston Station**

31 minutes

### Birmingham International Airport

44 minutes

### Birmingham New Street Station


56 minutes

### Luton Airport

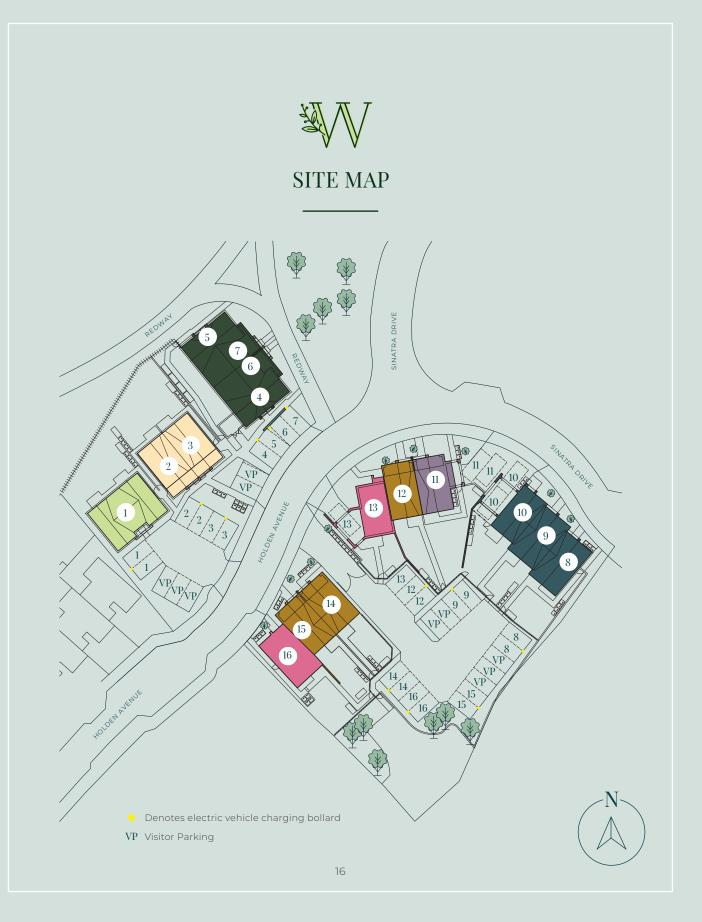
65 minutes

### **Manchester Piccadilly Station**

1hr 40 minutes







# DEVELOPMENTS

PLOT 1 4 bedroom house PLOTS 2 & 3 3 bedroom houses PLOTS 4, 5, 6 & 7 2 bedroom apartments PLOTS 8, 9 & 10 3 bedroom houses PLOTS 11 4 bedroom house PLOT 13 & 16 3 bedroom houses PLOTS 12, 14, 15 3 bedroom houses with study

Site Plan Indicative – to be used for plot identification purposes only. See our Sales Advisor for more detailed information regarding site layout and landscaping.

# 4 BEDROOM DETATCHED HOUSE

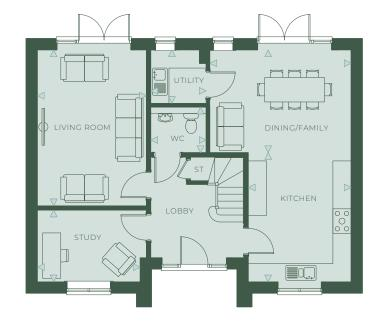


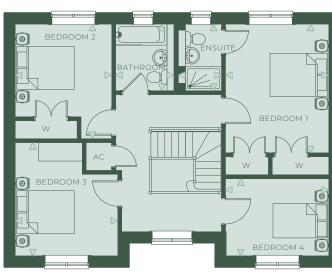
153.2 SQ M / 1,649 SQ FT

# FLOORPLAN

### GROUND FLOOR

FIRST FLOOR





TOTAL	153.2 sq	m		1,649	sq f	t
BATHROOM	2.20m 2	Χ	1.93m	7'3"	Χ	6'4"
BEDROOM 4	3.42m	Χ	2.55m	11'3"	Χ	8'5"
BEDROOM 3	3.75m	Χ	3.39m	12'4"	Χ	11'2"
BEDROOM 2	3.79m	Χ	3.19m	12'5"	Χ	10'6"
ENSUITE	2.20m	Χ	1.43m	7'3"	Χ	4'8"
BEDROOM 1	4.26m	Χ	3.42m	14'0"	Χ	11'3"
STUDY	3.39m	Χ	2.37m	11'2"	Χ	7'9"
DINING/FAMILY	4.66m	Χ	3.39m	15'4"	Χ	11'2"
KITCHEN	4.27m	Χ	3.39m	14'0"	Χ	11'2"
LIVING ROOM	5.15m	Χ	3.60m	16'11"	Χ	11'10"

# PLOTS 2 & 3\*

### 3 BEDROOM SEMI-DETACHED HOUSE



129.7 SQ M / 1,396 SQ FT

\*Handed

### FLOORPLAN



# PLOTS 4 & 5\*

# 2 BEDROOM APARTMENT



71.8 SQ M / 773 SQ FT

\*Handed

# FLOORPLAN

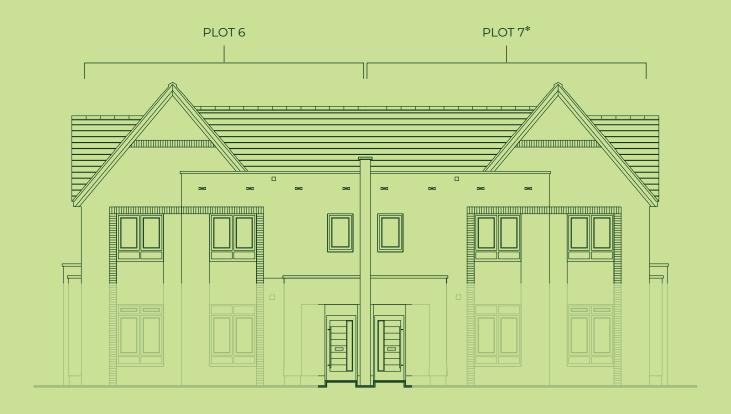
### GROUND FLOOR



TOTAL	71.8 sq m	773 sa ft
BATHROOM	2.31m X 2.18m	7'7" X 7'2"
BEDROOM 2	4.93m X 2.70m	16'2" X 8'10"
ENSUITE	2.40m X 1.65m	7'1" X 5'5"
BEDROOM 1	4.82m X 2.75m	15'10" X 9'1"
LIVING/KITCHEN/DII	NING 5.94m X 4.21m	19'6" X 13'10"

# PLOTS 6 & 7\*

# 2 BEDROOM APARTMENT



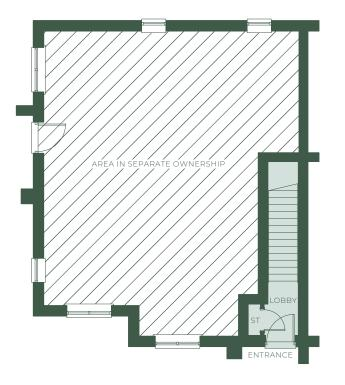
# 80.9 SQ M / 871 SQ FT

\*Handed

# FLOORPLAN

### GROUND FLOOR

FIRST FLOOR





TOTAL	80.9 sa r	m		871 sc	a ft	
BATHROOM	2.20m >	X	1.93m	7'3"	Χ	6'4"
BEDROOM 2	3.12m >	X	3.02m	10'3"	Χ	9'11"
ENSUITE	2.40m >	X	1.65m	7'11"	Χ	5'5"
BEDROOM 1	4.25m >	X	2.75m	13'11"	Χ	9'1"
KITCHEN	3.02m >	X	2.85m	9'11"	Χ	9'5"
LIVING/DINING	5.23m >	X	5.00m	17'2"	Χ	16'5"

# 3 BEDROOM TERRACE HOUSE

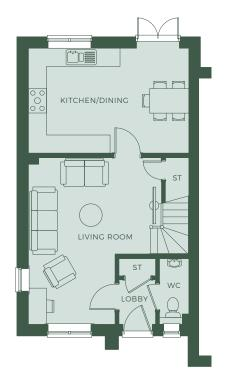


98.4 SQ M / 1,059 SQ FT

# FLOORPLAN

### GROUND FLOOR

### FIRST FLOOR





TOTAL	98.4 sq m	1,059 sq ft
BATHROOM	2.15m X 1.97m	7'1" X 6'6"
BEDROOM 3	3.49m X 2.15m	11′6″ X 7′1″*
BEDROOM 2	3.60m X 3.03m	11'10" X 10'0"
ENSUITE	2.02m X 1.43m	6'8" X 4'8"
BEDROOM 1	4.68m X 3.03m	15'5" X 10'0"
KITCHEN/DINING	5.30m X 3.47m	17'5" X 11'5"
LIVING ROOM	5.51m X 4.40m	18'1" X 14'6"

<sup>\*</sup>Small double bed

# 3 BEDROOM TERRACE HOUSE



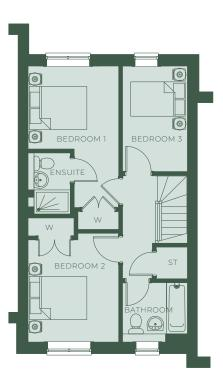
98.4 SQ M / 1,059 SQ FT

# FLOORPLAN

### GROUND FLOOR

### LOOR FIRST FLOOR





TOTAL	98.4 sq m	1,059 sq ft
BATHROOM	2.15m X 1.97m	7'1" X 6'6"
BEDROOM 3	3.49m X 2.15m	11'6" X 7'1"*
BEDROOM 2	3.60m X 3.00m	11'10" X 9'10"
ENSUITE	2.02m X 1.40m	6'8" X 4'7"
BEDROOM 1	4.68m X 3.00m	15'5" X 9'10"
KITCHEN/DINING	5.27m X 3.47m	17'4" X 11'5"
LIVING ROOM	5.50m X 4.37m	18'1" X 14'4"

<sup>\*</sup>Small double bed

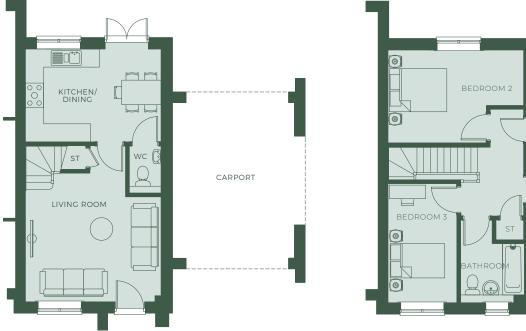
# 3 BEDROOM TERRACE HOUSE



98.7 SQ M / 1,062 SQ FT

# FLOORPLAN





### 4 BEDROOM TERRACE HOUSE



140.8 SQ M / 1,515 SQ FT

### FLOORPLAN



5.05m X 1.56m

140.8 sq m

16'7" X 5'2"

1,515 sq ft

BALCONY

TOTAL

### 3 BEDROOM TERRACE HOUSE



126.2 SQ M / 1,391 SQ FT

### FLOORPLAN



4.69m X 2.70m

2.99m X 2.77m

4.08m X 2.11m

2.18m X 1.79m

5.06m X 1.56m

126.2 sq m

15'5" X 8'11"

9'10" X 9'1"

13'5" X 6'11"

7'2" X 5'11" 16'7" X 5'2"

1,391 sq ft

BEDROOM 2

BEDROOM 3

BATHROOM

BALCONY

STUDY

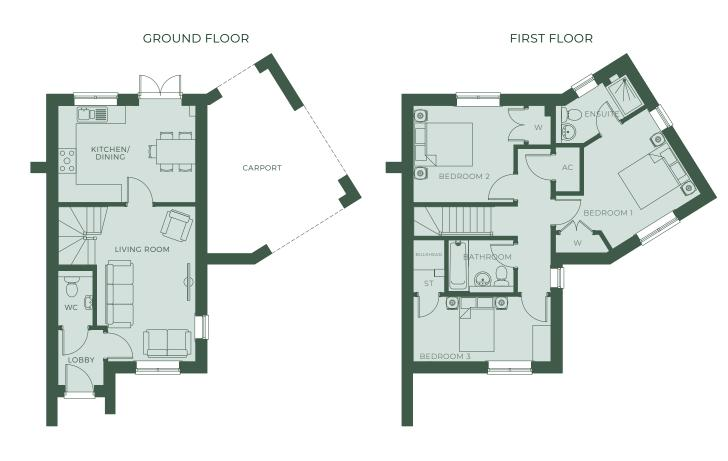
TOTAL

# 3 BEDROOM TERRACE HOUSE



99.9 SQ M / 1,075 SQ FT

# FLOORPLAN



<sup>\*</sup>Small double bed

# 3 BEDROOM TERRACE HOUSE



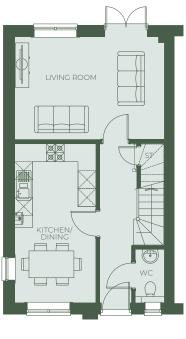
126.2 SQ M / 1,391 SQ FT

# FLOORPLAN



FIRST FLOOR

SECOND FLOOR







LIVING ROOM	5.01m X	3.44m	16'5"	Χ	11'4"
KITCHEN/DINING	5.32m X	2.71m	17'6"	Χ	8'11"
BEDROOM 1	6.99m X	3.90m	22'11"	Χ	12'10"
ENSUITE	2.23m X	2.22m	7'4"	Χ	7'4"
BEDROOM 2	4.69m X	2.70m	15'5"	Χ	8'11"
BEDROOM 3	2.99m X	2.77m	9'10"	Χ	9'1"
STUDY	4.08m X	2.11m	13'5"	Χ	6'11"
BATHROOM	2.18m X	1.79m	7'2"	Χ	5'11"
BALCONY	5.06m X	1.56m	16'7"	Χ	5'2"
TOTAL	126.2 sq n	n	1,391 s	sq f	t

### 3 BEDROOM TERRACE HOUSE



126.2 SQ M / 1,391 SQ FT

### FLOORPLAN



2.99m X 2.77m

4.08m X 2.11m

2.18m X 1.79m

5.06m X 1.56m

126.2 sq m

9'10" X 9'1"

13'5" X 6'11"

7'2" X 5'11" 16'7" X 5'2"

1,391 sq ft

BEDROOM 3

BATHROOM

BALCONY

TOTAL

STUDY

# 3 BEDROOM TERRACE HOUSE



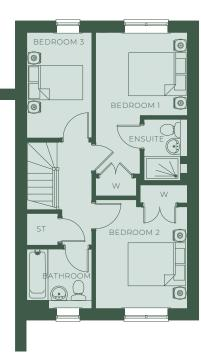
98.4 SQ M / 1,059 SQ FT

# FLOORPLAN

### GROUND FLOOR

# FIRST FLOOR





TOTAL	98.4 sq m	1,059 sq ft
BATHROOM	2.15m X 1.97m	7'1" X 6'6"
BEDROOM 3	3.49m X 2.15m	11'6" X 7'1"*
BEDROOM 2	3.60m X 3.03m	11'10" X 10'0"
ENSUITE	2.02m X 1.43m	6'8" X 4'9"
BEDROOM 1	4.68m X 3.03m	15'5" X 10'0"
KITCHEN/DINING	5.30m X 3.47m	17'5" X 11'5"
LIVING ROOM	5.51m X 4.40m	18'1" X 14'6"

<sup>\*</sup>Small double bed





njoy spacious, contemporary living, with homes that are filled with natural light. Our three and four bedroom homes are perfect places for entertaining the whole family, and our two bedroom apartments benefit from flexible, open plan spaces for living, dining and relaxing.







### HOUSES

#### **External Features**

- Steel blue UPVC windows finished white internally
- Private parking either on plot or in shared courtyard, see site plan for details
- Landscaped rear garden
- Cycle storage enclosure in garden area
- External lighting outside front and rear door
- Balcony to selected plots (plots 2, 3, 11, 12, 14, 15)
- Solar panels to selected plots.
- EV charging point either on plot or adjacent to allocated parking spaces

#### **Internal Features**

- 9ft floor to ceiling heights on ground floor
- White painted doors with chrome ironmongery
- Recessed downlighters to kitchen area
- Ensuite to all master bedrooms (bedroom 1)
- Built in wardrobes to all master and second bedrooms in all plots except 12.14 & 15
- Under stairs storage cupboard
- Downstairs cloakroom
- Double doors to rear garden

### Kitchen / Dining Area

- Professionally designed kitchen with under pelmet lighting
- Choice of kitchen units and worktops from selected range
- Worktop upstand with glass splashback to rear of hob
- Built in appliances to include Induction hob, dishwasher, fridge / freezer, oven and washer / dryer
- Recessed downlights to kitchen area
- Utility room (plot 1 only)

#### Bathrooms

- White ideal standard suites
- Built in thermostatic shower mixer
- Choice of ceramic wall tiles to tiled areas from Porcelanosa range
- Shower over bath with glass screen in family bathrooms
- Full height tiling to all shower areas
- Ideal standard taps
- Recessed downlights to all bathrooms and cloaks

### Plumbing & Electrics

- Gas central heating zoned heating control
- Burglar alarm fitted
- TV points to lounge, dining area and all bedrooms
- One USB point to all rooms
- BT Points to living room and all bedrooms
- Mains smoke detectors
- Fibre broadband connection to property
- Carbon monoxide detectors





### **APARTMENTS**

#### **External Features**

- Own front door with no shared internal communal areas.
- Shared communal garden area with own cycle stores
- Steel blue UPVC windows finished white internally
- Allocated parking space to front of building
- Solar panels to plots 6 & 7

#### **Internal Features**

- White painted doors with chrome ironmongery
- Recessed downlighters to kitchen area
- Ensuite to master bedrooms (bedroom 1)
- Built in wardrobes to master bedroom
- Separate storage cupboard

#### Kitchen / Living Area


- Professionally designed kitchen with under pelmet lighting
- Choice of kitchen units and worktops from selected range
- Worktop upstand with splashback to rear of hob
- Built in appliances to include Induction hob, dishwasher, fridge / freezer, oven and washer / dryer
- Recessed downlights to kitchen area

#### Bathrooms

- White ideal standard suites
- Choice of ceramic wall tiles to tiled areas from Porcelanosa range
- Shower over bath with glass screen in family bathrooms
- Built in thermostatic shower mixer
- Full height tiling to all shower areas
- Ideal standard taps
- Recessed downlights to all bathrooms and cloaks

#### Plumbing & Electrics

- Gas central heating zoned heating control
- Burglar alarm fitted
- BT Points to living room and all bedrooms
- Mains smoke detectors
- One USB point to all rooms
- Fibre broadband connection to property
- Carbon monoxide detectors





# WHY BUY FROM PAUL NEWMAN NEW HOMES?



rom design to completion, Paul
Newman New Homes are created with
your needs prioritised at every stage.
No detail is too small for us to perfect.

Whether you choose a house or an apartment you'll be living in a spacious, stylish home where many essential features come as standard. Our innovative approach delivers buildings that reflect how people live today and are flexible enough to adapt to how they might want to live in the future.

Our main focus is offering an exceptional product that meets the needs and desires of homeowners. We pay close attention to the finer details to create bespoke, modern homes that are liveable as they are sophisticated.

Every Paul Newman New Home is protected by a 10 year Structural warranty and has high standards of security, safety and energy efficiency.


We're proud to enhance scenic Oxley Park with beautiful new homes.

I derive great pleasure in being involved in the planning and creation of our homes. As stated, all of our developments are individually designed and if you look at earlier projects, they stand the test of time.

We generally build infill sites in established areas. We are competitive on price. We consider what else is for sale in the Milton Keynes area – most houses are situated in very large developments with limited shopping, public transport and other facilities on site.

We prefer opportunities to build high-quality homes in smaller developments, within districts which offer a rich variety of shops, schools, leisure and other lifestyle essentials.

Our houses offer so much more, check them out!







Woodberry Oxley Park, Milton Keynes MK4 4HS

WOODBERRYMK.CO.UK